
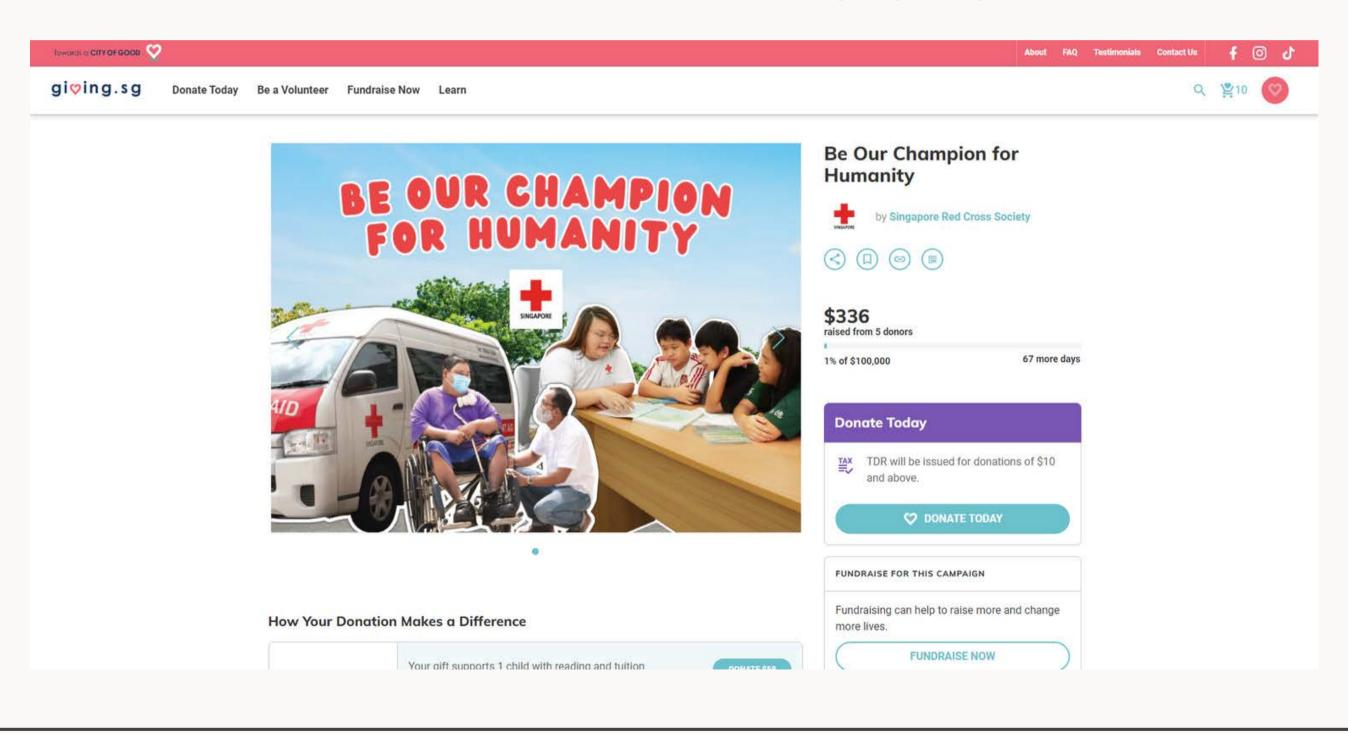


Step-by-Step Campaign Creation Guide



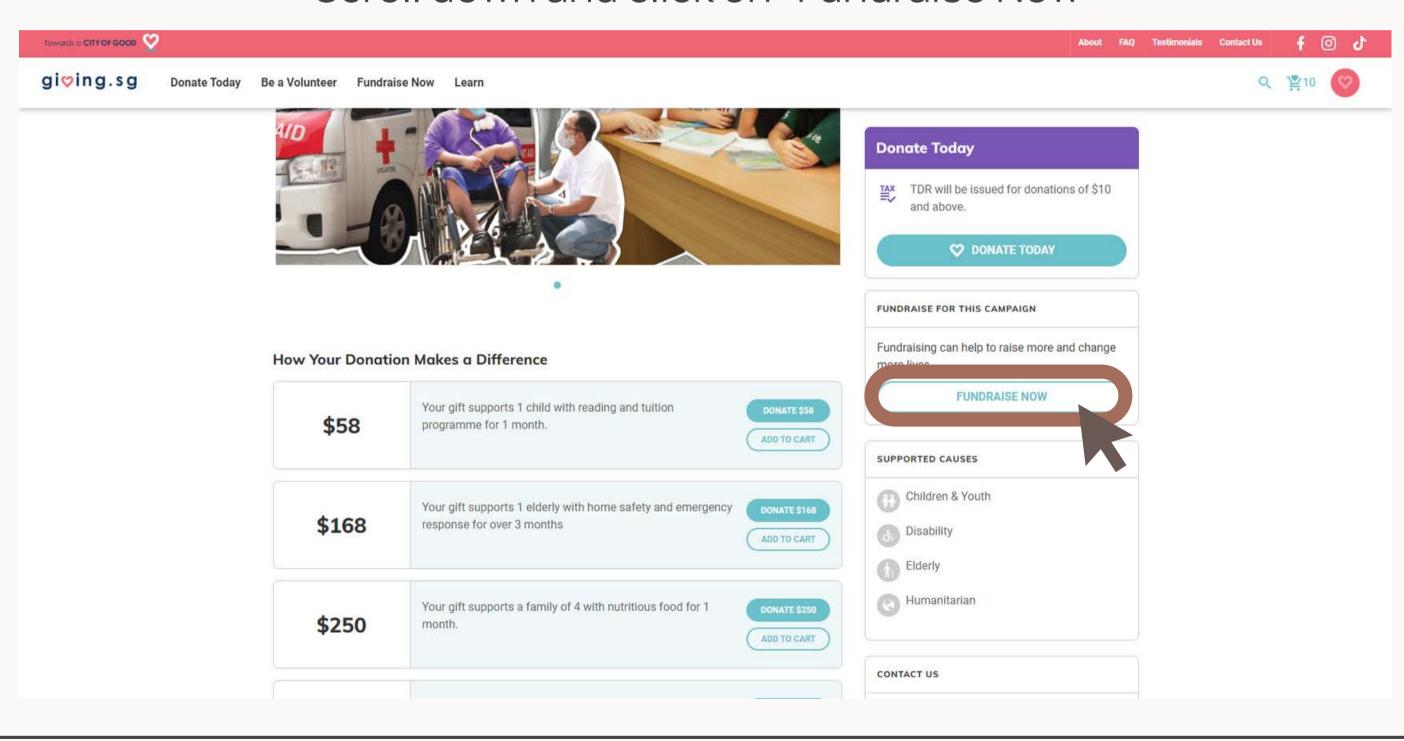


Click here to visit our Giving.sg page





Scroll down and click on "Fundraise Now"





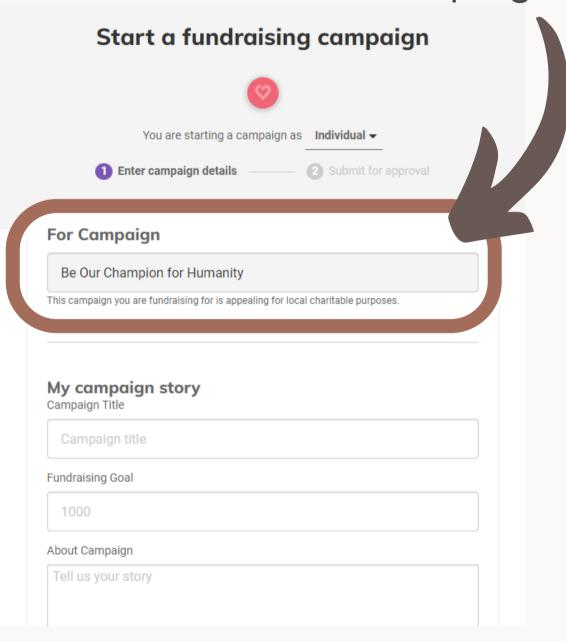
Login to your Giving.sg Account

You will be prompted by Giving.sg to login. If you do not have an account, you can create one here or log in with Facebook!

	Log In
	F LOG IN WITH FACEBOOK
	Your information is safe and secure with us.
	or log in with your email —
Email	
Your	email address
Passwor	rd ?
Your	password
	Forgot your password
	LOG IN
	Don't have an account? Sign up here!



Ensure that "Be Our Champion for Humanity" is selected under "For Campaign"





From here on, you may fill in your campaign details here (such as campaign title, campaign story, fundraising goal, visuals, campaign duration etc.) and use your photo of choice.

Campaign title		
Fundraising Goal		
1000		
About Campaign		
Tell us your story		

Singapore Red FOR HUMANITY	TOGETHER Toge make THINGS HAPPEN The Sourt of Soisbarty, The Power of Humanty
SLIDE 1	SLIDE 2

days
Generate Default URL



Note: This part can be left as it is!

Animal Welfare	Families
Arts & Heritage	Health
Children & Youth	Humanitarian
Community	Social Service
Disability	Sports
Education	☐ Women & Girls
Elderly	
Environment	



Once all is done, just press "Next" and submit!

We will let you know if we need anything to be changed. Otherwise we'll approve the fundraising campaign on our end and it will be started.

Some things to note!

- You will not be able to change the start date of your campaign after we have approved your campaign.
- If you have to redo your campaign, you will not be able to use the same link again.



Thank you for Concreting a campaign!

If you have any questions or face any difficulty while setting up the page, feel free to reach out via email at fundraising@redcross.sg